

100G QSFP28 Direct Attach Cable (DAC)Datasheet



General Description

QSFP28 Direct Attach Cables are compliant with the SFF-8665 specifications. Various choices of wire gauge are available from 30 to 26 AWG with various choices of cable length (up to 5m).

Features

- Compliant with SFF- 8665
- Up to 28.3125Gbps data rate per channel
- Up to 5m transmission
- Operating temperature: $0 \sim 70^{\circ}$ C
- Single 3.3V power supply
- RoHS compliant



Benefits

- Cost-effective copper solution
- Lowest total system power solution
- Lowest total system EMI solution
- Optimized design for Signal Integrity

Applications

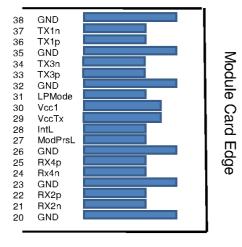
• 100G Ethernet

Pin Function Definition

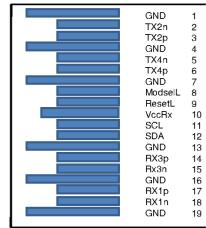
Pin	Logic	Symbol	Description		
1		GND	Ground		
2	CML-I	Tx2n	Transmitter Inverted Data Input		
3	CML-I	Tx2p	Transmitter Non-Inverted Data Input		
4		GND	Ground		
5	CML-I	Tx4n	Transmitter Inverted Data Input		
6	CML-I	Tx4p	Transmitter Non-Inverted Data Input		
7		GND	Ground		
8	LVTTL-I	ModSelL	Module Select		
9	LVTTL-I	ResetL	Module Reset		
10		Vcc Rx	+3.3V Power Supply Receiver		
11	LVCMOS- I/O	SCL	2-wire serial interface clock		
12	LVCMOS- I/O	SDA	2-wire serial interface data		
13		GND	Ground		
14	CML-O	Rx3p	Receiver Non-Inverted Data Output		
15	CML-O	Rx3n	Receiver Inverted Data Output		
16		GND	Ground		
17	CML-O	Rx1p	Receiver Non-Inverted Data Output		
18	CML-O	Rx1n	Receiver Inverted Data Output		
19		GND	Ground		
20		GND	Ground		
21	CML-O	Rx2n	Receiver Inverted Data Output		
22	CML-O	Rx2p	Receiver Non-Inverted Data Output		



23		GND	Ground	
24	CML-O	Rx4n	Receiver Inverted Data Output	
25	CML-O	Rx4p	Receiver Non-Inverted Data Output	
26		GND	Ground	
27	LVTTL-O	ModPrsL	Module Present	
28	LVTTL-O	IntL	Interrupt	
29		Vcc Tx	+3.3V Power supply transmitter	
30		Vcc1	+3.3V Power supply	
31	LVTTL-I	LPMode	Low Power Mode	
32		GND	Ground	
33	CML-I	Тх3р	Transmitter Non-Inverted Data Input	
34	CML-I	Tx3n	Transmitter Inverted Data Input	
35		GND	Ground	
36	CML-I	Tx1p	Transmitter Non-Inverted Data Input	
37	CML-I	Tx1n	Transmitter Inverted Data Input	
38		GND	Ground	



Top Side Viewed From Top



Bottom Side Viewed From Bottom



General Product Characteristics

QSFP+ DAC Specifications				
Number of Lanes	Tx & Rx			
Channel Data Rate	28.3125 Gbps			
Operating Temperature	0 to + 70°C			
Storage Temperature	-40 to + 85°C			
Supply Voltage	3.3 V nominal			
Electrical Interface	38 pins edge connector			
Management Interface	Serial, I ² C	Serial, I ² C		

High Speed Characteristics

Parameter	Symbol	Min	Typical	Max	Unit	Note
Differential Impedance	TDR	90	100	110	Ώ	
Insertion loss	SDD21	-22.48			dB	At 12.8906 GHz
Differential Return Loss	SDD11			See 1	dB	At 0.05 to 4.1 GHz
Directential rectain 2033	SDD22			See 2	dB	At 4.1 to 19 GHz
Common-mode to common- mode output return loss	SCC11 SCC22			-2	dB	At 0.2 to 19 GHz
Differential to common-mode return loss	SCD11 SCD22			See 3	dB	At 0.01 to 12.89 GHz
				See 4		At 12.89 to 19 GHz
Differential to common Mode	SCD21-IL			-10	dB	At 0.01 to 12.89 GHz
Conversion Loss				See 5		At 12.89 to 15.7 GHz
				-6.3		At 15.7 to 19 GHz

Notes:

1. Reflection Coefficient given by equation SDD11(dB) $< -16.5 + 2 \times SQRT(f)$, with f in GHz

2. Reflection Coefficient given by equation SDD11(dB) $< -10.66 + 14 \times \log 10(f/5.5)$, with f in GHz

3. Reflection Coefficient given by equation SCD11(dB) < -22 + (20/25.78)*f, with f in GHz

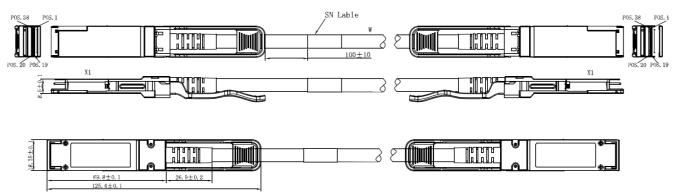
4. Reflection Coefficient given by equation SCD11(dB) < -15 + (6/25.78)*f, with f in GHz

5. Reflection Coefficient given by equation SCD21(dB) < -27 + (29/22)*f, with f in GHz



Mechanical Specifications

The connector is compatible with the SFF-8665 specification.



Length (m)	Cable AWG
0.5	30
1	30
2	30
3	30
5	26

Regulatory Compliance

Feature	Test Method	Performance	
Electrostatic Discharge			
(ESD) to the Electrical	MIL-STD-883C Method 3015.7	Class 1(>2000 Volts)	
Pins			
Flootromognotio	FCC Class B	Compliant with	
Electromagnetic Interference(EMI)	CENELEC EN55022 Class B Standards		
	CISPR22 ITE Class B	Stanuarus	
		Typically Show no	
RF Immunity(RFI)	IEC61000-4-3	Measurable Effect from a	
	1EC01000-4-3	10V/m Field Swept from	
		80 to 1000MHz	
RoHS Compliance	RoHS Directive 2011/65/EU and	RoHS 6/6 compliant	
	it's Amendment Directives 6/6		